M16 TCI, 180 kW VEHICLE ENGINES

FACTS

- Rated power: 180 kW
- Torque: up to 550 Nm @ 1800 rpm
- Dry weight: 255 kg





The M16 UI is the star of our product portfolio due to its vast field of application and its well-developed concept facilitating adaptions to customize the unit injection engine for individual requirements. The 6-cylinder diesel engine is available in several basic models with a wide variety of engine components such as oil sumps, front-end accessory drives and transmission flanges.

MAIN FEATURES

- → Monoblock design with excellent water cooling
- \rightarrow Turbocharged single stage VTG intercooled
- Direct intercooling
- Standard operational range: from -32°C to +49°C, extended operational range possible
- Released fuel types: EN590, Jet A-1 (NATO code F-35) other fuel types on request respectively according to customer specification
- → Remarkable power to weight ratio, compact design
- \rightarrow High robustness and durability
- \rightarrow Outstanding performance in high altitudes

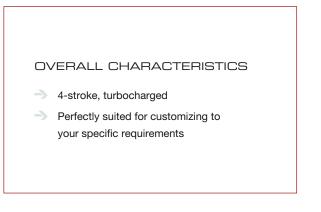


See more applications on our website or contact us for further references.

M16 TCI, 180 kW Specification

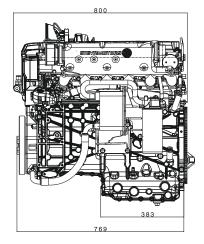
	M16 TCI – 180-0-A 180 KW MODEL
COMBUSTION SYSTEM	Direct Injection Diesel
DISPLACEMENT (LT)	3,2
BORE (MM)	85
STROKE (MM)	94
CHARGING SYSTEM	turbocharged - single stage VTG intercooled
RATED POWER (KW/HP)*	180/245
RATED SPEED (RPM)	3500
MAX. TORQUE (NM @ RPM)*	550 @ 1800
MIN. FUEL CONSUMPTION (G/KWH)*	205
DRY WEIGHT (KG)	255

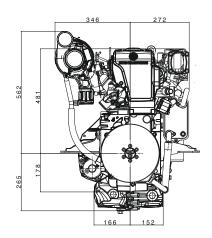
* based on Diesel EN 590



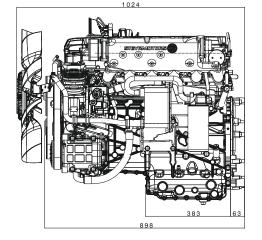


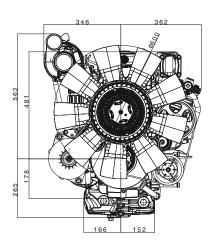
M16 TCI, 180 kW Dimensions





Standard base engine for vertical installation with full flexibility for customer specific FEAD and transmission interface. Deep Fording and EMV mil.461-E upgrade potential.

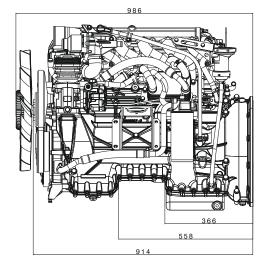


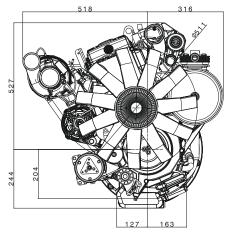


Standard base engine for vertical installation with full equipped FEAD and transmission interface for ZF8HP90 or Allison S1000 / S2000 / S2500 series. Deep Fording and EMC mil.461-E upgrade potential.

FEAD aggregates:

Alternator 28V-100A and 28 V-275A air compressor 150 ccm 10 bar hydr. pump 17 cm³/rev 161/min 183 bar AC compressor 200 cm³ visco fan Ø 600 (electric controlled)





Standard base engine for 23° inclined installation with full equipped FEAD and transmission interface for Allison S1000 / S2000 / S2500 series. Limited flexibility for FEAD aggregates and transmissions.

FEAD aggregates:

Alternator 28V-100A air compressor 150 ccm 10 bar hydr. pump 17cm³/rev 161/min 183 bar AC compressor 155 cm³ visco fan Ø 500





02/2024

VEHICLE ENGINES



The details and related materials provided in this brochure are subject to change without prior notice. We reserve the right to revise specifications and design as well as to correct misprints and errors. Actual products may differ in appearance from images shown. Dimensions given within this brochure are in mm. They may differ according to engine types and are not applicable for installations.